## **Connexions Careers Service Bolton**







"Doing our best to help you achieve your best"

## **Activity Survey 2023**

## **Westhoughton High School**



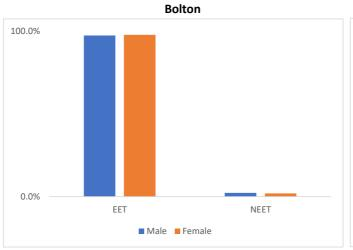
For further information please contact

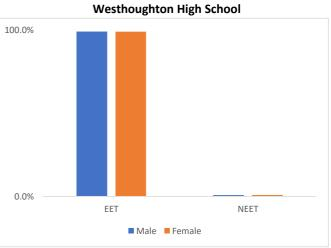
Bolton Council's Information Management unit: information.analysis@bolton.gov.uk

Destinations of Leavers Page 1

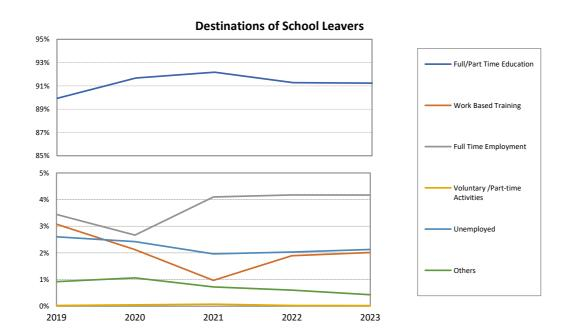
|   | Bolton      |            |       |       |       |         | Westhoughton High School |            |       |       |       |         |       |
|---|-------------|------------|-------|-------|-------|---------|--------------------------|------------|-------|-------|-------|---------|-------|
| Destinations of Leavers                     |             | All Pupils |       | Males |       | Females |                          | All Pupils |       | Males |       | Females |       |
|   |             | No         | %     | No    | %     | No      | %                        | No         | %     | No    | %     | No      | %     |
| Full/Part Time Education                    |             | 4027       | 91.2% | 1978  | 88.1% | 2049    | 94.5%                    | 224        | 90.3% | 114   | 85.1% | 110     | 96.5% |
| Work Based Training                         |             | 89         | 2.0%  | 64    | 2.9%  | 25      | 1.2%                     | 5          | 2.0%  | 4     | 3.0%  | 1       | 0.9%  |
| Full Time Employment                        |             | 184        | 4.2%  | 140   | 6.2%  | 44      | 2.0%                     | 17         | 6.9%  | 15    | 11.2% | 2       | 1.8%  |
| Voluntary and Part-time Activities          |             | 1          | 0.0%  | 1     | 0.0%  | 0       | 0.0%                     | 0          | 0.0%  | 0     | 0.0%  | 0       | 0.0%  |
|   | EET Total   | 4301       | 97.4% | 2183  | 97.2% | 2118    | 97.6%                    | 246        | 99.2% | 133   | 99.3% | 113     | 99.1% |
| Unemployed (available to labour market)     |             | 84         | 1.9%  | 50    | 2.2%  | 34      | 1.6%                     | 1          | 0.4%  | 1     | 0.7%  | 0       | 0.0%  |
| Unemployed (not available to labour market) |             | 10         | 0.2%  | 1     | 0.0%  | 9       | 0.4%                     | 1          | 0.4%  | 0     | 0.0%  | 1       | 0.9%  |
|   | NEET Total  | 94         | 2.1%  | 51    | 2.3%  | 43      | 2.0%                     | 2          | 0.8%  | 1     | 0.7%  | 1       | 0.9%  |
| Moved out of Contact                        |             | 8          | 0.2%  | 4     | 0.2%  | 4       | 0.2%                     | 0          | 0.0%  | 0     | 0.0%  | 0       | 0.0%  |
| No Response                                 |             | 11         | 0.2%  | 7     | 0.3%  | 4       | 0.2%                     | 0          | 0.0%  | 0     | 0.0%  | 0       | 0.0%  |
|   | Other Total | 19         | 0.4%  | 11    | 0.5%  | 8       | 0.4%                     | 0          | 0.0%  | 0     | 0.0%  | 0       | 0.0%  |
| Survey Total                                |             | 4414       |       | 2245  |       | 2169    |                          | 248        |       | 134   |       | 114     |       |

## Percentage of EET/NEET 2023





| Destinations of School Leavers (5 year trend) | 2019  | 2020  | 2021  | 2022  | 2023  |
|---|-------|-------|-------|-------|-------|
| Full/Part Time Education                      | 89.9% | 91.7% | 92.2% | 91.3% | 91.2% |
| Work Based Training                           | 3.1%  | 2.1%  | 1.0%  | 1.9%  | 2.0%  |
| Full Time Employment                          | 3.4%  | 2.7%  | 4.1%  | 4.2%  | 4.2%  |
| Voluntary /Part-time Activities               | 0.0%  | 0.0%  | 0.1%  | 0.0%  | 0.0%  |
| Unemployed                                    | 2.6%  | 2.4%  | 2.0%  | 2.0%  | 2.1%  |
| Others  | 0.9%  | 1.1%  | 0.7%  | 0.6%  | 0.4%  |



Academic Level Breakdown Page 3

|   |        | Westhoughton High School |      |       |      |       |        |       |      |       |      |       |
|---|--------|--------------------------|------|-------|------|-------|--------|-------|------|-------|------|-------|
| For students in full time education           | All Pu | oils                     | Male | es .  | Fema | les   | All Pu | pils  | Male | es .  | Fema | les   |
|   | No     | %                        | No   | %     | No   | %     | No     | %     | No   | %     | No   | %     |
| GCE A or AS or A2 level                       | 1799   | 44.7%                    | 849  | 42.9% | 950  | 46.4% | 93     | 41.5% | 41   | 36.0% | 52   | 47.3% |
| T Levels                                      | 104    | 2.6%                     | 48   | 2.4%  | 56   | 2.7%  | 6      | 2.7%  | 3    | 2.6%  | 3    | 2.7%  |
| NVQ Level 3 or equivalent                     | 1231   | 30.6%                    | 560  | 28.3% | 671  | 32.7% | 53     | 23.7% | 25   | 21.9% | 28   | 25.5% |
| NVQ Level 2 or equivalent                     | 320    | 7.9%                     | 178  | 9.0%  | 142  | 6.9%  | 24     | 10.7% | 14   | 12.3% | 10   | 9.1%  |
| NVQ Level 1 or equivalent                     | 179    | 4.4%                     | 102  | 5.2%  | 77   | 3.8%  | 11     | 4.9%  | 3    | 2.6%  | 8    | 7.3%  |
| GCSE course(s)                                | 34     | 0.8%                     | 16   | 0.8%  | 18   | 0.9%  | 1      | 0.4%  | 1    | 0.9%  | 0    | 0.0%  |
| Other courses followed in full time education | 360    | 8.9%                     | 225  | 11.4% | 135  | 6.6%  | 36     | 16.1% | 27   | 23.7% | 9    | 8.2%  |
| Total Students                                | 4027   |                          | 1978 |       | 2049 |       | 224    |       | 114  |       | 110  |       |

| Further Education Undertaken at            | Page 4 |
|--|--------|
| Bolton Institutions                        | 48     |
| Bolton College                             | 36     |
| Bolton School Boys' Division               | 1      |
| Bolton Sixth Form College                  | 10     |
| Turton School                              | 1      |
| Greater Manchester Institutions            | 92     |
| Hopwood Hall College                       | 1      |
| Salford City College - Eccles Campus       | 3      |
| Salford City College - Worsley Campus      | 1      |
| St John Rigby RC Sixth Form College        | 3      |
| Wigan and Leigh College                    | 74     |
| Wigan Warriors Education Academy           | 1      |
| Winstanley College                         | 9      |
| Outside Greater Manchester                 | 84     |
| LMA College Liverpool                      | 1      |
| Myerscough College                         | 3      |
| Nelson & Colne College                     | 1      |
| Rare Studio for performing arts, Liverpool | 1      |
| Runshaw College                            | 78     |

|                        | Full Time Education  | 224 |       |  |  |  |  |
|------------------------|--|-----|-------|--|--|--|--|
| _                      | School sixth-form  | 2   |       |  |  |  |  |
|                        | Sixth-form college   | 22  |       |  |  |  |  |
|                        | Further education  | 200 |       |  |  |  |  |
|                        | Higher Education   | 0   |       |  |  |  |  |
|                        | Other post-16 education  | 0   |       |  |  |  |  |
|                        | Special Post-16 Institution  | 0   |       |  |  |  |  |
|                        | Custodial Institution (Juvenile Offender)                                    | 0   |       |  |  |  |  |
|                        | Full Time Training   | 5   |       |  |  |  |  |
| MEETING THE DUTY       | ESFA funded work-based learning  | 2   | 98.0% |  |  |  |  |
| TO PARTICIPATE         | Other training (for example, non-ESFA funded private training organisations) | 3   |       |  |  |  |  |
|                        | Traineeship  | 0   |       |  |  |  |  |
|                        | Supported Internship   | 0   |       |  |  |  |  |
|                        | Apprenticeship   | 10  |       |  |  |  |  |
|                        | Apprenticeship   | 10  |       |  |  |  |  |
|                        | Employment with Study  | 4   |       |  |  |  |  |
|                        | Full-time employment with study (regulated qualification)                    | 4   | ,     |  |  |  |  |
|                        | Self Employed with Study (regulated qualification)                           | 0   |       |  |  |  |  |
|                        | Work not for reward with study (regulated qualification)                     | 0   |       |  |  |  |  |
|                        | Working towards participation  | 0   |       |  |  |  |  |
| <b>WORKING TOWARDS</b> | Re-engagement provision  | 0   | 0.0%  |  |  |  |  |
|                        | Start date agreed (RPA compliant)  | 0   |       |  |  |  |  |
| TEMP BREAK FROM        | Temporary break from learning  | 1   |       |  |  |  |  |
|                        | Teenage parents  | 0   | 0.40/ |  |  |  |  |
| LEARNING               | Illness  | 1   | 0.4%  |  |  |  |  |
|                        | Pregnancy  | 0   |       |  |  |  |  |
|                        | Employment without Training  | 3   |       |  |  |  |  |
|                        | Employment without training  | 0   |       |  |  |  |  |
|                        | Employment with training (other)   | 3   |       |  |  |  |  |
|                        | Temporary Employment   | 0   |       |  |  |  |  |
|                        | Self Employed  | 0   |       |  |  |  |  |
|                        | Not Settled (active in the labour market)                                    | 1   |       |  |  |  |  |
|                        | Part-time Education  | 0   |       |  |  |  |  |
|                        | Part-time employment   | 0   |       |  |  |  |  |
|                        | Start date agreed (other)  | 0   |       |  |  |  |  |
|                        | Working not for reward   | 0   |       |  |  |  |  |
| NOT PARTICIPATING      | Not ready for work or learning   | 0   | 1.6%  |  |  |  |  |
|                        | Seeking employment, education or training                                    | 1   |       |  |  |  |  |
|                        | Not Settled (not active in the labour market)                                | 0   |       |  |  |  |  |
|                        | Not Available - young carer  | 0   |       |  |  |  |  |
|                        | Not Available - religious grounds  | 0   |       |  |  |  |  |
|                        | Unlikely to ever become economically active                                  | 0   |       |  |  |  |  |
|                        | Not Available - other reason   | 0   |       |  |  |  |  |
|                        | Current Activity not established   | 0   |       |  |  |  |  |
|                        | Current situation not known  | 0   |       |  |  |  |  |
|                        | Cannot be contacted – no current address                                     | 0   |       |  |  |  |  |
|                        | Refused to disclose activity   | 0   |       |  |  |  |  |
|                        | 2023 Year 11 Cohort Total  | 248 |       |  |  |  |  |